

Service Carts & Equipment

SERVICE CARTS & STATIONS | MOBILE HANDWASHING STATIONS BEVERAGE RESTOCKING CARTS | TRAY STANDS




SERVICE CARTS & STATIONS

Service carts must be functional, durable, and attractive. Forbes' collection of food and beverage service carts offer all of these characteristics and more with over 100 different design and utility options. Our extensive variety of carts are available in solid wood, wood veneer, high pressure laminate and steel. Custom designs are also available.




Y

0











| elves "'L with I nless ste | leaf up) el support (| posts |
|----------------------------------|--------------------------|--------|
| | 17 | nosts |
| nless ste | el support i | nosts |
| | | 00313 |
| ength | Width | Height |
| 39 | 18 | 31 |
| 99 | 46 | 79 |
| | 39 | 39 18 |

| Model | 4541 | | |
|-----------|-------------|-----------|--------|
| Laminate | shelves | | |
| Drop leaf | (48"L with | leaf up) | |
| Polished | brass suppo | ort posts | |
| | Length | Width | Height |
| in: | 39 | 18 | 31 |
| cm: | 99 | 46 | 79 |
| | | | |

| Model | 4030 | | |
|-----------------------|---------------------|------------|--------|
| Three she Thermofo | elves finishe il | d in Mahog | any |
| Stainless | steel suppo | ort posts | |
| | Length | Width | Height |
| in: | 36 | 18 | 30.75 |
| cm: | 92 | 46 | 79 |
| ⊇\$ | | | |

Join us on Social Media!

U

0

🛉 📴 🞯 in 🔰

You Tube

Model 5539

| | ronite ir af up) | nlaid top an | d drop-leaf | (46"L with |
|----|---------------------|--------------|-------------|------------|
| Ve | neer fii | nish | | |
| So | lid woo | od molding | | |
| | | Length | Width | Height |
| | in: | 37.5 | 18 | 32.5 |
| 1 | cm: | 96 | 46 | 83 |

*Model 5538 - Inset Avonite only (no drop-leaf) *Model 5534 - Wood top only *Model 5535 - Wood top and drop leaf



| Model | 5530 | | |
|------------|--------------|-----------|-----------|
| Veneer fi | nish | | |
| Solid woo | od molding | | |
| Painted, I | Brass or Chi | ome posts | available |
| | Length | Width | Height |
| in: | 36 | 18 | 32.5 |
| cm: | 92 | 46 | 83 |
| | | | |

| Model | 5524 | | | | | |
|-----------|--------------|---------------------|--------|--|--|--|
| Veneer fi | nish | | | | | |
| Two drop | -leaves (49' | "L with leav | es up) | | | |
| Solid woo | od retaining | lip on all sh | elves | | | |
| 1.25" wo | od posts wit | h brass end | ls | | | |
| | Length | Length Width Height | | | | |
| in: | 35 | 17 | 31.5 | | | |
| | | 17 | 51.5 | | | |
| cm: | 89 | 44 | 81 | | | |

| Model | 4645 | | |
|-----------|----------|-------|--------|
| Vinyl T-m | olding | | |
| Laminate | finish | | |
| Solid woo | od posts | | |
| Wheel br | akes | | |
| | Length | Width | Height |
| in: | 44 | 19 | 31 |
| cm: | 112 | 49 | 79 |
| | | | |













7

| Model ! | 5529 | | |
|------------|-------------|--------------|--------|
| Veneer fii | nish | | |
| Two drop | -leaves (52 | "L with leav | es up) |
| Solid woo | od posts | | |
| | Length | Width | Height |
| in: | 38 | 16 | 30.5 |
| cm: | 97 | 41 | 78 |
| | | | |

*Model 5528 - With one drop-leaf *Model 5527 - Without drop-leaves





| Model ! | 5526 | | | |
|------------|---------------------|---------|------|--|
| Avonite te | ор | | | |
| Veneer fil | nish | | | |
| Decorativ | ve solid woo | d posts | | |
| | Length Width Height | | | |
| in: | 40 | 20 | 33.5 | |
| cm: | 102 | 51 | 86 | |
| | H | | | |

You Tube

f 📴 🞯 in 🔰

Join us on Social Media!

Model 5557

| Avonite t | ор | | | | |
|-----------|-------------------|------------|--------|--|--|
| Solid woo | od raised be | veled pane | ls | | |
| Two fixed | Two fixed shelves | | | | |
| | Length | Width | Height | | |
| | | | | | |
| in: | 34 | 19 | 33.5 | | |

*Shown with 6004 handle (not included on base model) *Model 5562 - Avonite top and drop-leaf



| Model | 5590 | | |
|------------|--------------|--------------|--------|
| Avonite te | ор | | |
| Solid woo | od raised be | veled pane | ls |
| One draw | ver and one | pull-out she | elf |
| Stainless | steel accen | ts | |
| | Length | Width | Height |
| in: | 38 | 19 | 35.5 |
| cm: | 97 | 49 | 91 |

*Shown with 6007-PS handle (not included on base model)



| Model | 4740 | | |
|-----------|-----------|-------|--------|
| Laminate | finish | | |
| Two fixed | l shelves | | |
| Vinyl T-m | olding | | |
| | Length | Width | Height |
| in: | 30 | 18 | 34 |
| cm: | 77 | 46 | 87 |
| \$ | | | |

| Model | 4757 | | | | | | |
|-----------------|--------|-------|--------|--|--|--|--|
| Laminate finish | | | | | | | |
| Brass accents | | | | | | | |
| Vinyl T-m | olding | | | | | | |
| | Length | Width | Height | | | | |
| in: | 38 | 23 | 41 | | | | |
| cm: | 97 | 58 | 104 | | | | |
| \$ | | | | | | | |











.

.

107010P



Height

31.5

81

Model 5566Avonite topVeneer finishTwo drawersSolid wood moldingLengthWidthin:3821cm:9754

| Model ! | 5579 | | |
|------------|-------------|-------------|---------------|
| Avonite to | op and drop | -leaf (47"L | with leaf up) |
| Veneer fii | nish | | |
| Center dr | awer | | |
| | Length | Width | Height |
| in: | 40 | 21 | 32 |
| cm: | 102 | 54 | 82 |
| | | | |

*Model 5578 - Without drop-leaf



| 5565 | | |
|-------------|-------------------------------|--|
| op and drop | -leaf (50"L | with leaf |
| nish | | |
| Length | Width | Height |
| 41.5 | 22 | 32 |
| | | |
| | op and drop nish Length | op and drop-leaf (50"L nish Length Width |

*Shown with 6005 handle (not included on base model)



🛉 📴 🞯 in 🔰

| Model | 5759 | | | | | | |
|------------|---------------|-------|--------|--|--|--|--|
| Avonite to | ор | | | | | | |
| Veneer fil | Veneer finish | | | | | | |
| Two slidii | ng doors | | | | | | |
| Solid woo | od moldings | | | | | | |
| | Length | Width | Height | | | | |
| in: | 49.5 | 27 | 40 | | | | |
| cm: | 126 | 69 | 102 | | | | |
| | | | | | | | |

You Tube





Join us on Social Media!

| Model ! | | | | | | | |
|----------------------------------|-------------|-------------|---------|--|--|--|--|
| Avonite to | op and tier | | | | | | |
| Veneer finish | | | | | | | |
| One draw | ver | | | | | | |
| Decorativ posts Gallery ra | | d posts and | l roped | | | | |
| | Length | Width | Height | | | | |
| in: | 40 | 20 | 47 | | | | |
| | | | | | | | |

| Model 4 | 832 | | |
|-------------|-------------|---------------|------------|
| Avonite to | p with T-m | olding | |
| Stainless s | teel galler | y rails and l | nandles |
| Two remo | vable stain | less steel b | ain maries |
| Two Avoni | te glass ra | cks | |
| | Length | Width | Height |
| in: | 36 | 19 | 40 |
| cm: | 92 | 49 | 102 |
| \$ | | | |


| Model | 4790 | | | | | |
|---------------------------------------|--------------|-------|--------|--|--|--|
| Laminate finish | | | | | | |
| Two drop-leaves (72"L with leaves up) | | | | | | |
| Two adju | stable shelv | res | | | | |
| | Length | Width | Height | | | |
| in: | 49 | 23.5 | 38 | | | |
| cm: | 125 | 60 | 97 | | | |
| ¢ | | | | | | |


Model 5635 Avonite top Veneer finish

| | Drop-leat (46.5 "L with leat up) Removable butane stove | | | | | | |
|-----|--|-------|--------|--|--|--|--|
| | Length | Width | Height | | | | |
| in: | 36.5 | 18.75 | 35.75 | | | | |
| cm: | 93 | 48 | 91 | | | | |
| \$ | | | | | | | |









| Model | 5980 | | | | | | |
|----------------------|------------|-------|--------|--|--|--|--|
| Veneer fil | nish | | | | | | |
| Top hutch with shelf | | | | | | | |
| Solid woo | od molding | | | | | | |
| | Length | Width | Height | | | | |
| in: | 30 | 22 | 62 | | | | |
| cm: | 77 | 56 | 158 | | | | |
| \$ | | | | | | | |





| Model ! | 5987 | | | | | |
|--|-----------|----------|----------|--|--|--|
| Avonite to | ор | | | | | |
| Laminate finish (Shown in custom finish) | | | | | | |
| Swing doors | | | | | | |
| Four drawers | | | | | | |
| Floor leve | elers | | | | | |
| | Length | Width | Height | | | |
| | | | | | | |
| in: | 79 | 18 | 34 | | | |
| in: cm: | 79 201 | 18 46 | 34 87 | | | |



f 📴 🞯 in 🔰

You Tube



Self-contained portable hand washing stations are the perfect solution for any mobile kitchen or bar. Consisting of fresh and gray water tanks; stainless steel top, basin, strainer, and 6 inch gooseneck faucet; and on-demand hot water operating system. These hand wash stations include everything you need to keep your operation on the move.



- REDUCED PRICE



Pa



Painted stub handle



Reeded brass handle



Model 6005

Polished brass handle



Roped brass handle

Not all handles are available on all cart models. Call for more information.

Handles



Stainless steel stub handle



Reeded chrome plated handle



Polished stainless steel handle



Roped chrome plated handle





Stainless steel single four-sided



Miscellaneous

Gallery Rails



Model 6022 Stainless steel single two-sided



Laminate pull-out shelf Model 6228 - Wood veneer version



Model 6034

Stainless steel single three-sided


Model 6241 Laminate drawer Model 6249 - Wood veneer version



Laminate drawer with dividers Model 6247 - Wood veneer version



Veneer drop leaf Model 6239- Laminate version



FINISH OPTIONS



- BEST SELLER





BEVERAGE RESTOCKING CARTS

Forbes catalog of beverage restocking carts offers a variety of attractive and functional styles sure to compliment any decor. Most beverage restocking carts include drawer dividers in two different sizes and drawer mats. Custom orders are available upon request.



19



6.0

1

| Model | 4402 | | |
|-----------|---------------|-------------|--------|
| Stainless | steel top tro | зy | |
| Powder e | poxy painte | d finish | |
| Four adju | stable draw | <i>iers</i> | |
| Side cabi | net with fou | r shelves | |
| Full wrap | -around bui | mper | |
| | Length | Width | Height |
| in: | 47.5 | 21 | 46.5 |
| cm: | 120 | 53 | 118 |
| | - | | |











TRAY **STANDS**

Forbes Tray Stands are unmatched in quality and durability. Choose from an array of colors and finishes to match your decor. Custom orders available upon request.



| poxy finish - see next page | iodel 6 | 850 | | | | | |
|---|---------------------|--------------|--------------|--------|--|--|--|
| , | Painted steel frame | | | | | | |
| Depth Width Height | owder ep | oxy finish · | - see next p | age | | | |
| | | Depth | Width | Height | | | |
| 15 19.5 35.5 | in: | 15 | 19.5 | 35.5 | | | |
| 39 50 91 | cm: | 39 | 50 | 91 | | | |
| 39 50 9 | cm: | 39 | 50 | ç | | | |

| Model 6861 | | | | | |
|---------------------------------|-------|-------|--------|--|--|
| | | | | | |
| Solid oak | frame | | | | |
| Extra tall | | | | | |
| Available finishes on next page | | | | | |
| | Depth | Width | Height | | |
| in: | 16 | 18 | 36 | | |
| cm: | 41 | 46 | 92 | | |
| | | | | | |

| V | T |
|---|---|
| A | Å |

f 📴 🞯 in 🔰

^{*} You Tube

| Model 6 | 6860 | | |
|-----------|-------------|-----------|--------|
| Solid oak | frame | | |
| Standard | height | | |
| Available | finishes on | next page | |
| | Depth | Width | Height |
| in: | 16 | 18 | 31.5 |
| cm: | 41 | 46 | 81 |
| | | | |

